


LT3BC200200-B | DATASHEET

High-power LED backlights with integrated driver





SPECIFICATIONS

Lighting specifications

(mm)	200
(mm)	200
	576
	blue, 465 nm
(nm)	30
(klux)	9
(W/m²)	377
(klux)	18
(W/m²)	747
(klux)	46
(W/m ²) 2060	
	yes
	(mm) (nm) (klux) (W/m ²) (klux) (W/m ²) (klux)

Mechanical specifications

Height	(mm)	208.0
Width	(mm)	226.0
Thickness	(mm)	24.0
Mass	(g)	930
Clamping system		4x M4 threaded holes
Environment		
Operating temperature	(°C)	0-40
Storage temperature	(°C)	0-50
Operating relative humidity	(%)	20-85, non condensing
Installation		Indoor use only
IP rating		IP54

KEY ADVANTAGES

High-power light output

Built-in driver for continuous and strobe operations

Industry standard 5 PIN M12 Connector with PNP/NPN/analog dimming input

Optional collimating, polarizing and protective filters Compact & robust design with reduced thickness (24 mm) and thin edges

Automatic shutdown in case of overheating

The LT3BC series features high-performance LED backlights designed to provide high-power light output, excellent uniformity and contrast thanks to high-efficiency LEDs.

Electrical specifications

Operating mode		Continuous and strobe
Supply voltage	(V)	24
Current, continuos	(mA)	1600
Power consumption, contin- uos	(W)	38.4
Current, boosted	(mA)	3200
Power consumption, boosted	(W)	76.8
Pear current, strobe	(mA)	9600
Peak power consumption, strobe	(W)	230
Min pulse duration	(µs)	3
Max pulse duration	(ms)	10
Max duty cycle	(%)	10
Typical pulse delay	(ns)	300
Typical jitter	(ns)	10
		PNP logic input,
I/O interface		NPN dimming input ,
		analog dimming input
Connector		1x M12 straight plug
CONNECTOR		male connector
Included cable		not included
Eve safety		

Eye safety

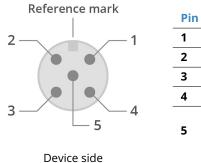
Risk group (CEI EN 62471:2010) ¹ At emitting surface.

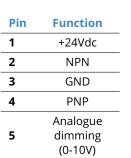
All product specifications and data are subject to change without notice to improve reliability, functionality, design or other. Photos and pictures are for illustration purposes only. Data are reported by design, actual lens performance may vary due to manufacturing tolerances.

Risk group 1



CONNECTOR PINOUT



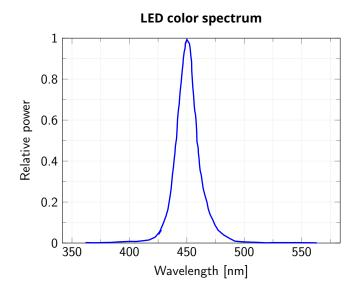


COMPATIBLE PRODUCTS

Full list of compatible products available here.



A wide selection of innovative machine vision components.



All product specifications and data are subject to change without notice to improve reliability, functionality, design or other. Photos and pictures are for illustration purposes only. Data are reported by design, actual lens performance may vary due to manufacturing tolerances.